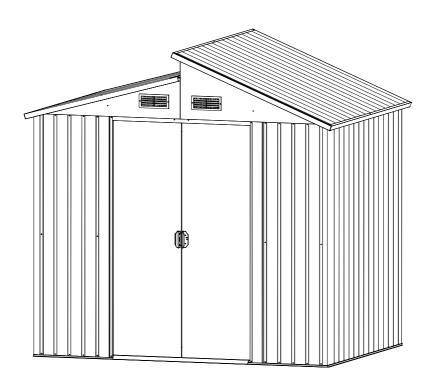
DANCOVER®

Manual for Garden Shed 2,35x1,73x2,25m

Metal Garden Shed OWNER'S MANUAL

Instructions for Assembly



Requires two people

Quick & Easy Assembly

Ridge Reinforced Walls

Available in Various Sizes

BEFORE YOU START

Owner's Manual

Prior to installation, it is important that you contact your local government authority to determine if building approval is required. Study and understand this owner's manual. Important information and helpful tips will make your construction easier and more enjoyable.

Assembly instructions

Instructions are supplied in this manual and contain all appropriate information for your building model. Review all instructions before you begin. During assembly, follow the step sequence carefully for correct results .Please be aware: **this unit takes two people about one full day to complete**.

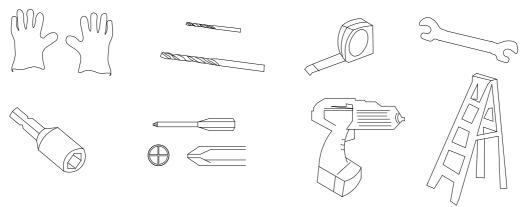
Parts

Check to be sure that you have all the necessary parts for the building.

Separate contents of the carton by the part number while reviewing parts list.

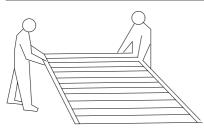
Familiarize yourself with the hardware and fasteners for easier use during construction. These are packaged within the carton. Note that extra fasteners have been supplied for your convenience.

TOOLS MAY REQUIRED



Use heavy duty gloves when handling steel sheets and flashing

PLAN AHEAD



It requires two people a full day to complete installation

Watch the weather:

Please be sure the day you select for installation is dry and calm.

DO NOT attempt to assemble your shed in windy weather because of risk of damage to panels, or personal injury. Be careful of wet or muddy ground.

Teamwork:

Whenever possible, two or more people should work together to assemble the building. One person can position parts or panels while the other is able to handle the fasteners and the tools.

PLAN AHEAD

Site Selection

- Avoid overhanging trees as much as possible as leaves will make regular cleaning necessary and broken branches are a potential hazard.
- Small trees, bushes or fences nearby can be helpful, acting as a wind break.

Site Preparation

The site must be prepared so that the base of the shed is level all round and checking with a spirit level is required.

The base can be constructed by treated timber or concrete,in order to stop the moisture getting into the shed. The shed is not designed to be built onto lawn directly. Also the ground will get muddy during rainy days.

If a concrete pad is made, it is important that this slopes towards the edges to prevent water ingress.

Time must be allowed for any concrete or cement to dry before building the shed on top.

Bases can also be constructed from bricks, blocks, or mounted on a concrete pad. The bricks or blocks should be cemented onto firm and level concrete footings and the shed frame drilled and screwed to the base.

IMPORTANT NOTES:

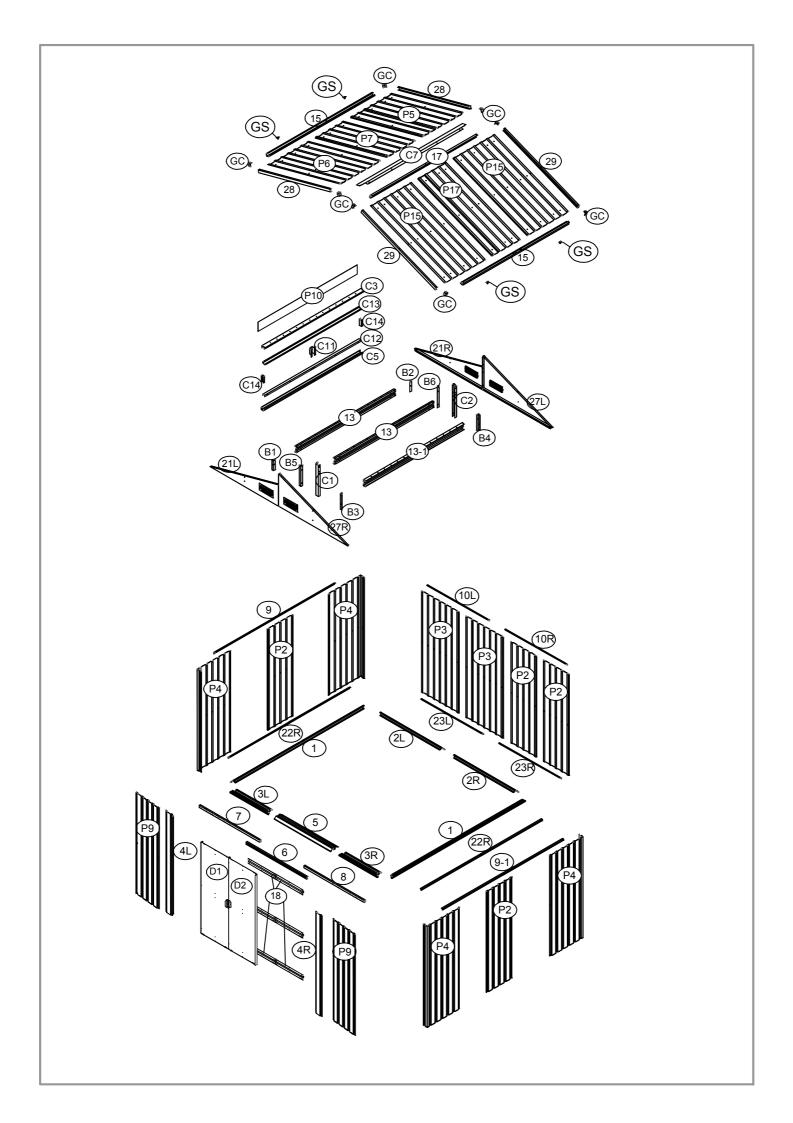
- Find someone to help you:it is much easier with someone to hold parts,pass tools ect. Also some steps require two people to lift structures together. This is not very heavy work so would suit most able-bodied people.
- Allow plenty of time:rushing often causes errors and the re-doing of incorrect assemblies. If you have never built a shed before, it can take most of a day to carefully complete the construction.
- Have the right tools to hand.
- Safety clothing as recommended in the 'Tools' section.
- Ideally lat out the parts and check that all are present before commencing construction. Lay on cloths or plastic sheets if there is any risk of scratching the parts.
- Tighten all nuts carefully, being sure not to miss any. Check the frame is square and using a spirit level to check that it is upright.

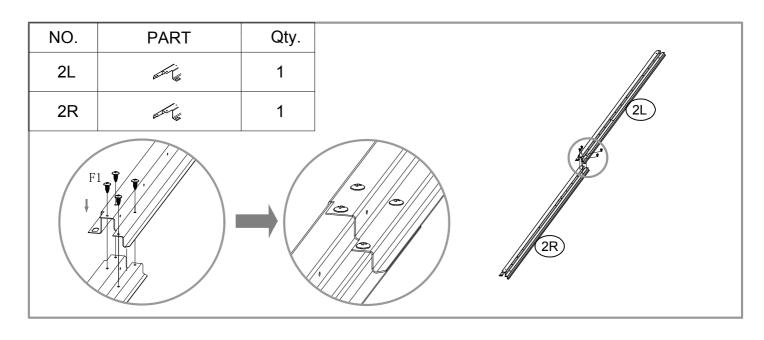
NO.	PART	Qty.
1	1608mm	2
2L	1169mm	1
2R	1169mm	1
3L	702mm	1
3R	702mm	1
4L		1
4R	1750mm	1
5		1
6	1090mm	1
7	1105mm	1
8	1105mm	1
9	1568mm	1
9-1	1568mm	1
10L	1118mm	1
10R	1118mm	1
13] 1615mm	2
13-1] 1615mm	1
15	1730mm	2
17	1730mm	1
18	1700mm	6
21L	for the second s	1
21R		1

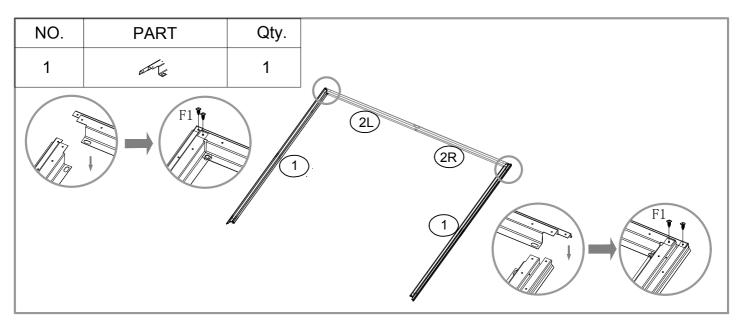
NO.	PART	Qty.
22R	1574mm	2
23L	1118mm	1
23R	1118mm	1
27L		1
27R		1
28	1213mm	2
29	1308mm	2
C1	452mm	1
C2	452mm	1
C3	1619mm	1
C5	1619mm	1
C7	1734mm	1
C11	120mm	1
C12	1569mm	1
C13	1569mm	1
C14	90mm	2
B1	143mm	1
B2	143mm	1
В3	222mm	1
B4		1
B5	290mm	1
В6	290mm	1

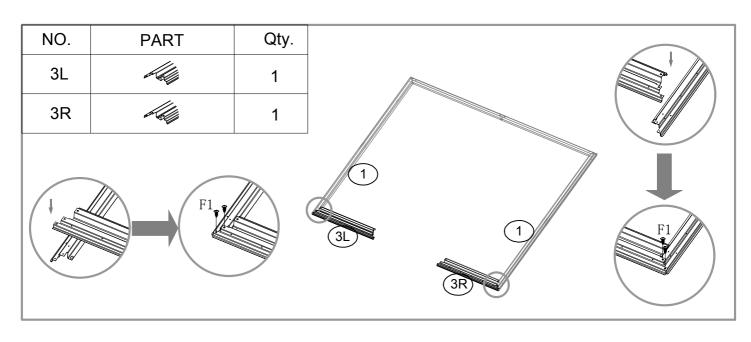
NO.	PART	Qty.
P2	1750mm	4
P3	1750mm	2
P4	1750mm	4
P9	1750mm	2
P5	1207mm	1
P6	1207mm	1
P7	1207mm	1
P15	1302mm	2
P17	1302mm	1
P10	1620mm	1
G2	OT-	4
GD	Ø	4
GF		4
GB		2
GC		8
GS		4
F1	(Imm>	380
F2	(= ©	65
F3	(Junn>	8
S2	6	220
S3	0	324

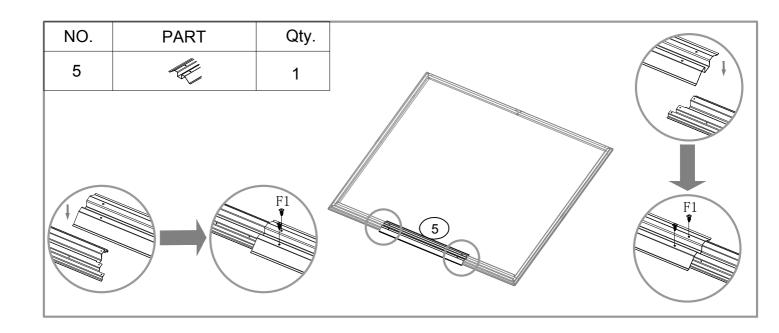
NO.	PART	Qty.
D1	1740X680mm	1
D2	; 1740X680mm	1

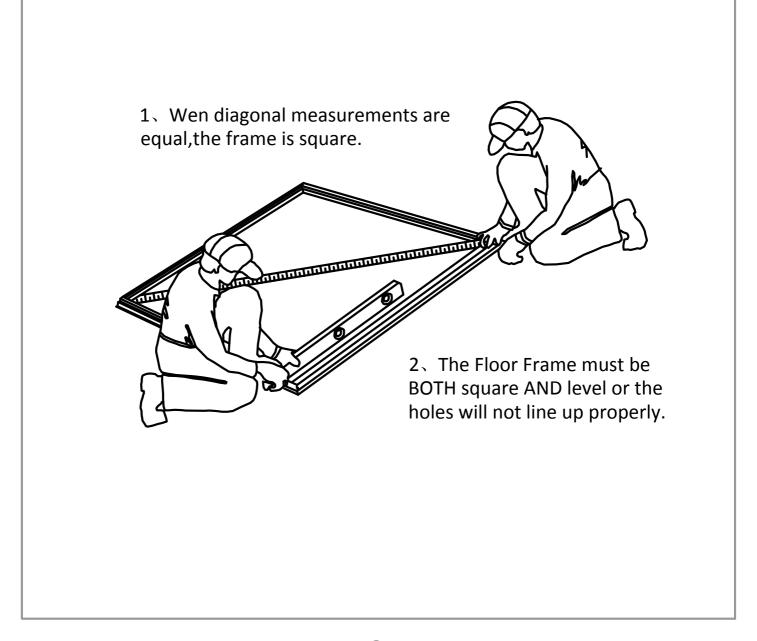


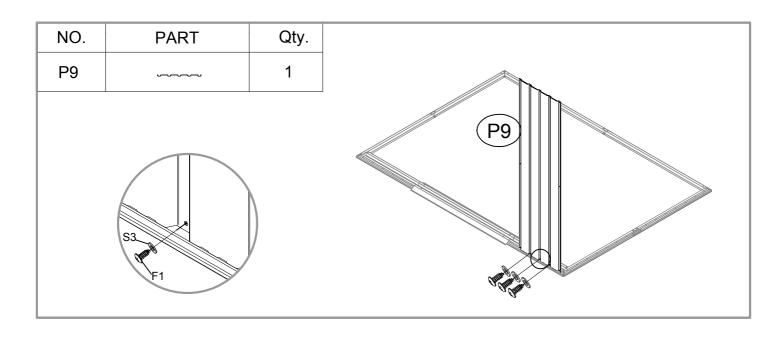


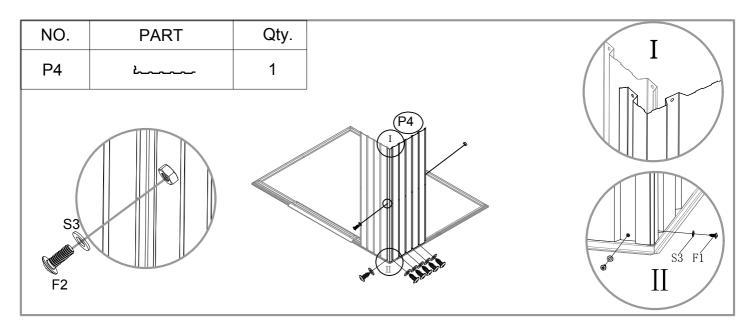


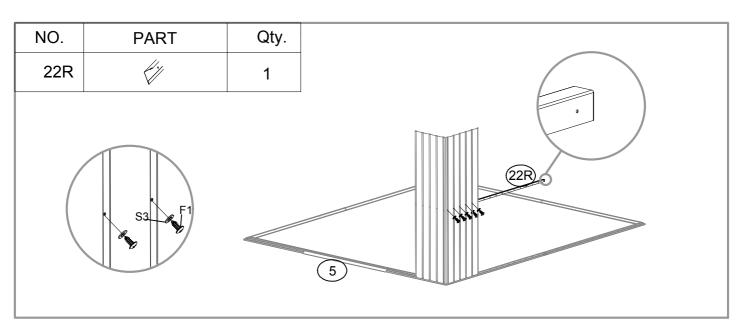


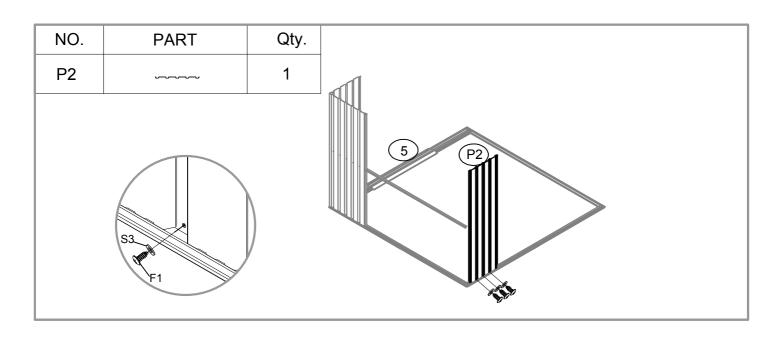


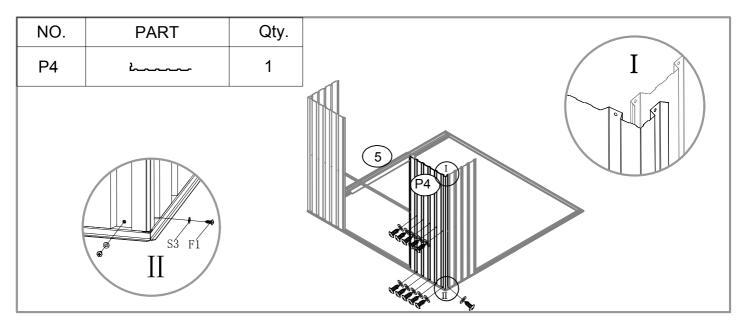


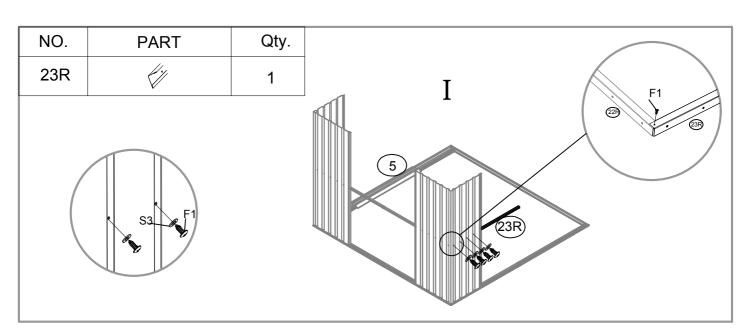


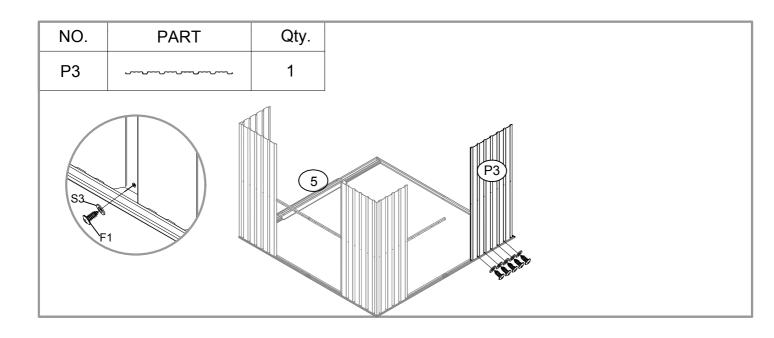


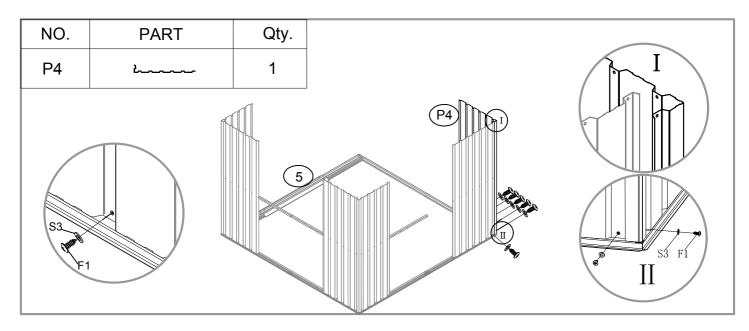


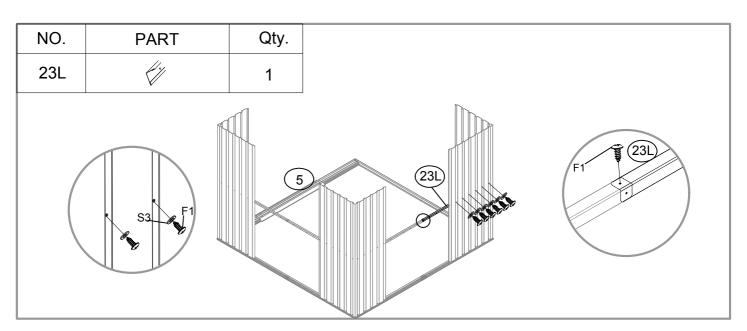


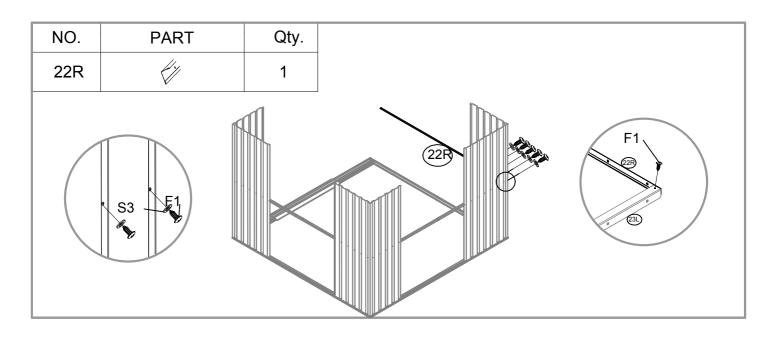


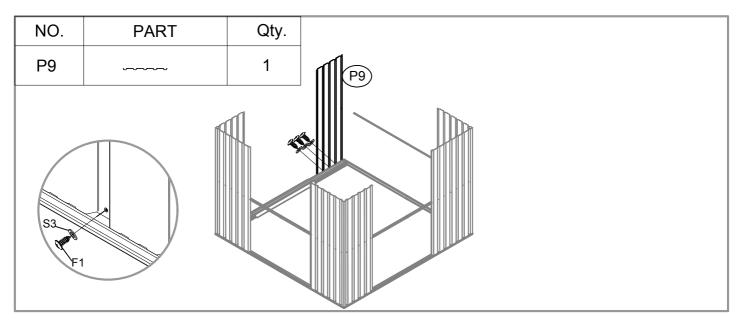


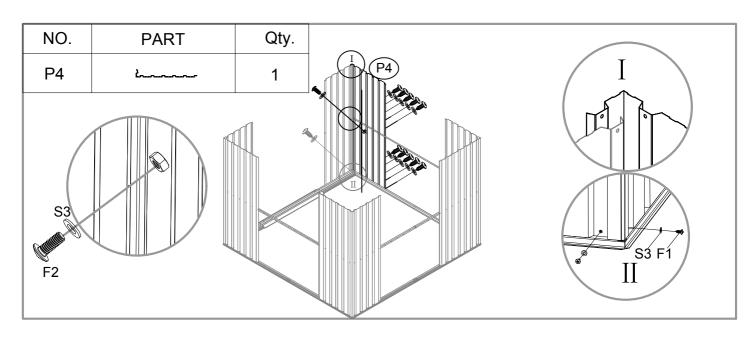


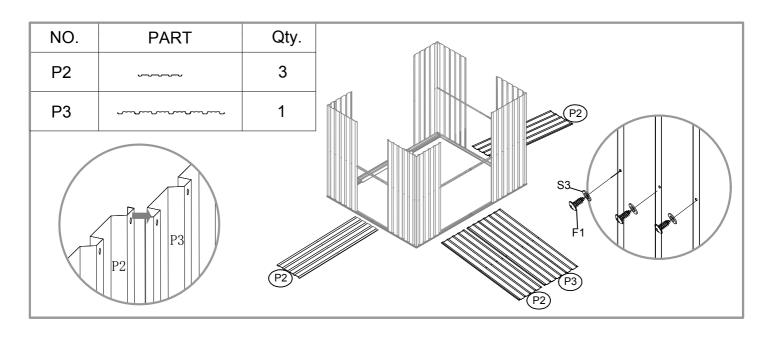


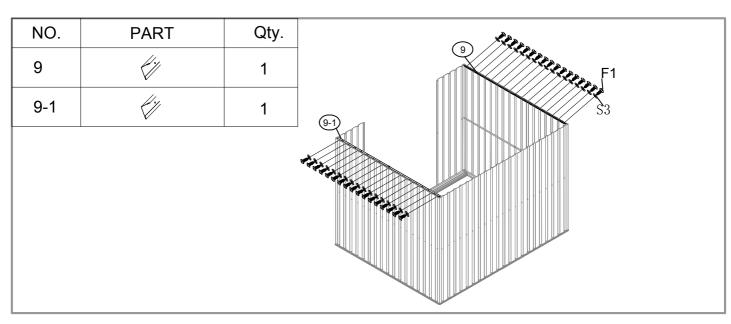


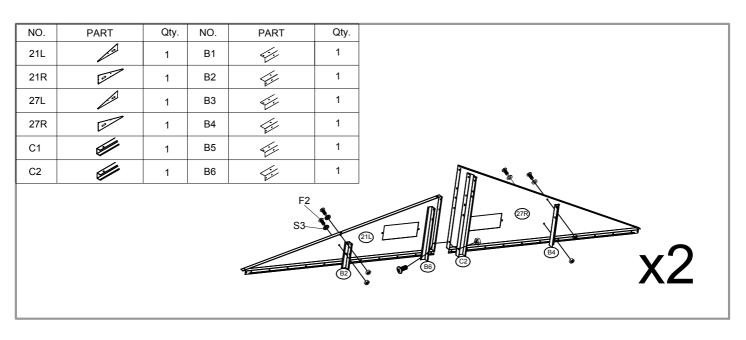


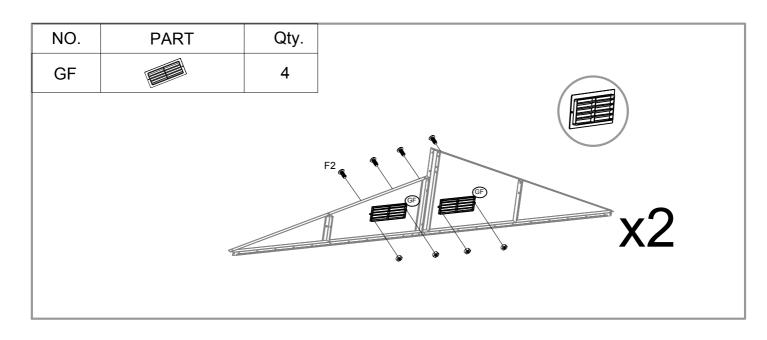


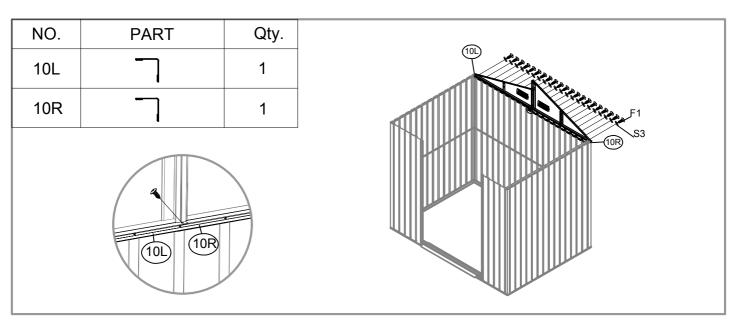


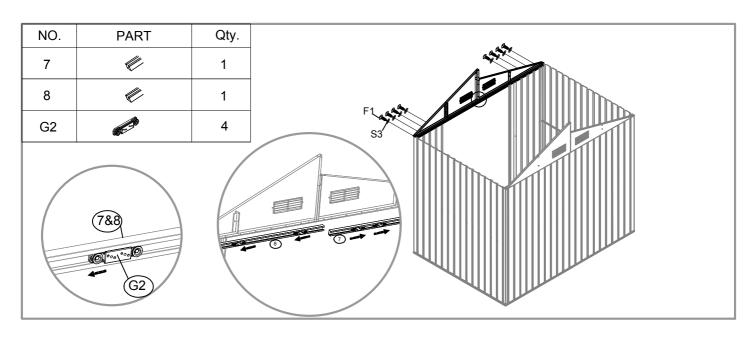


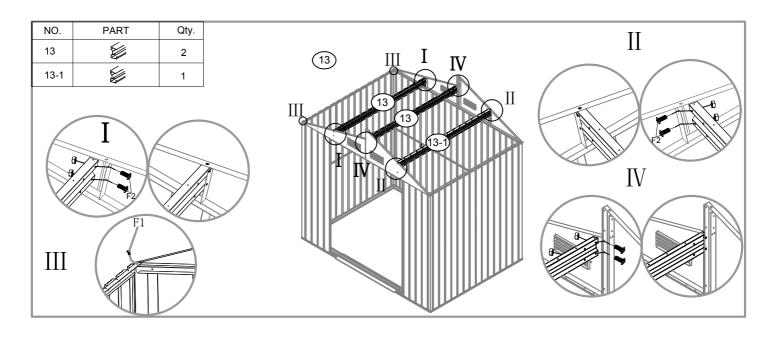


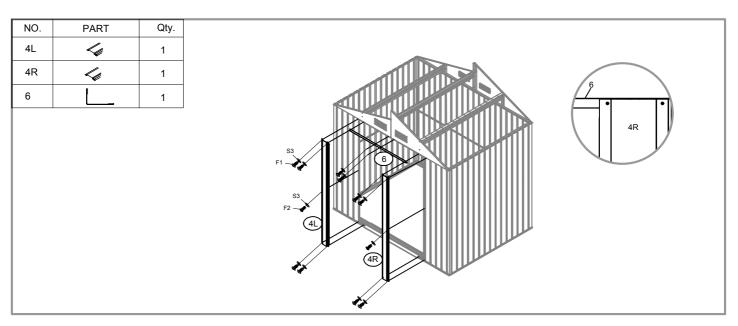


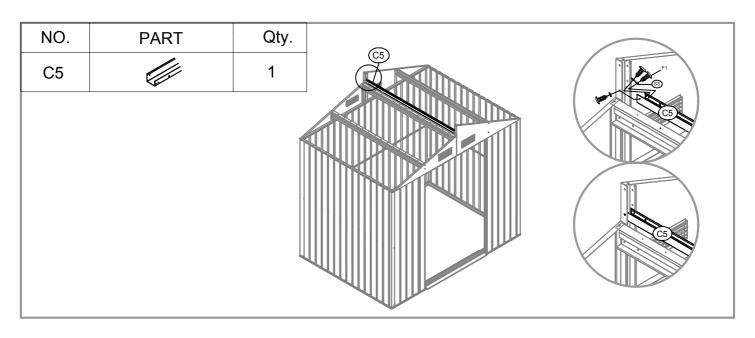


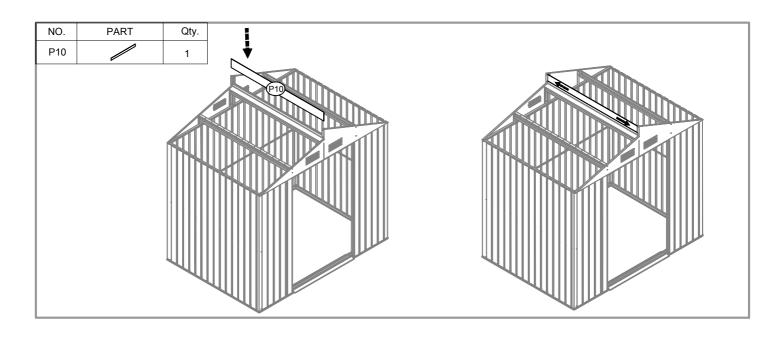


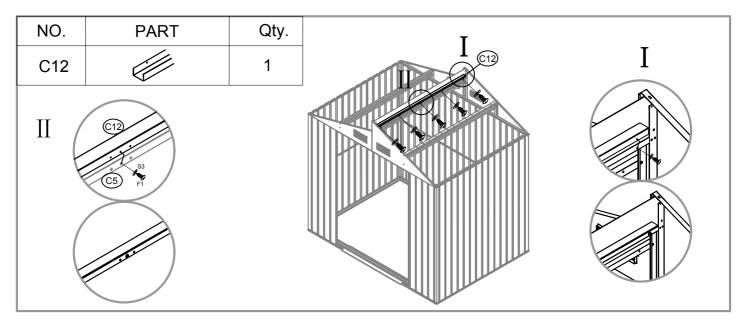


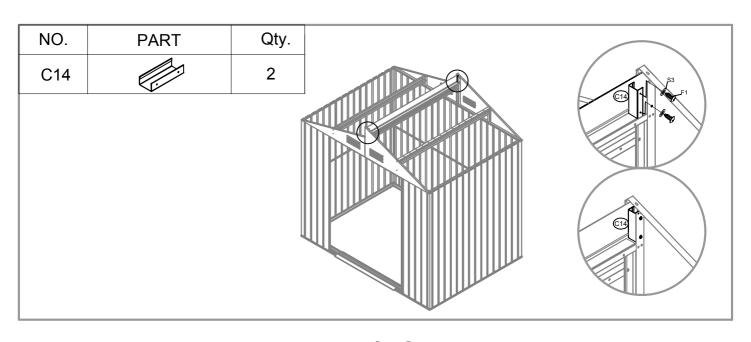


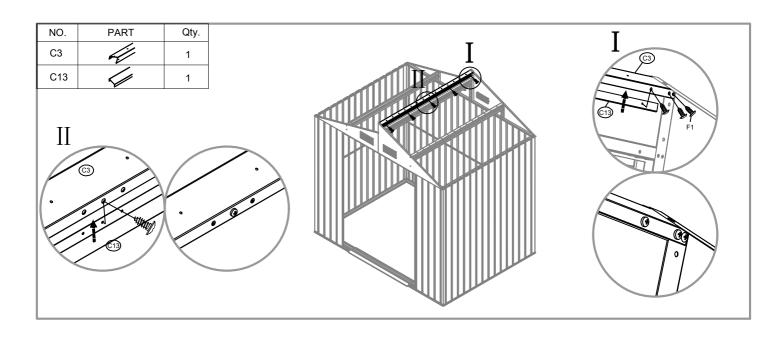


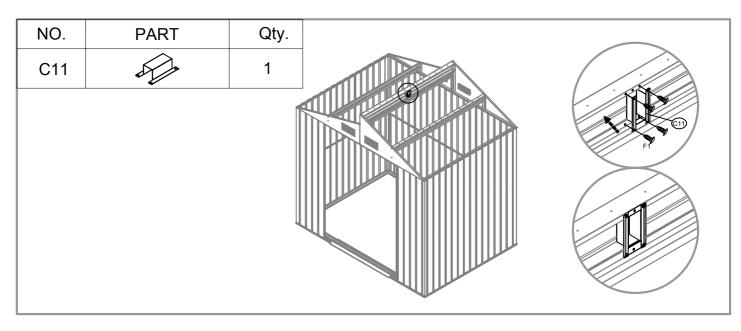


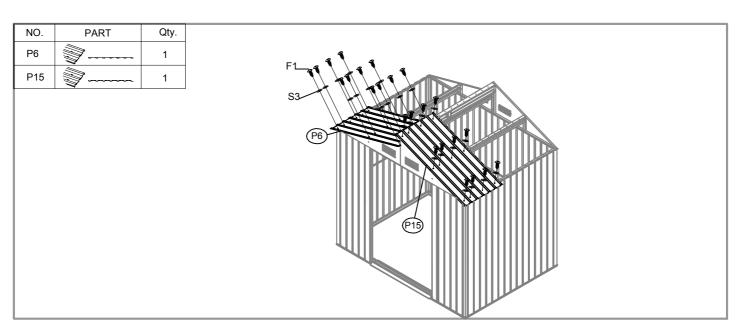


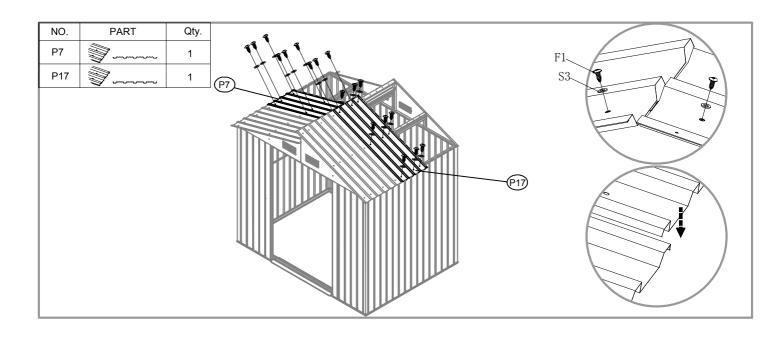


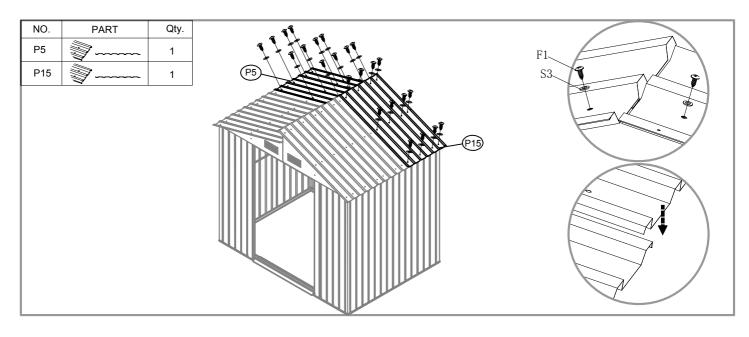


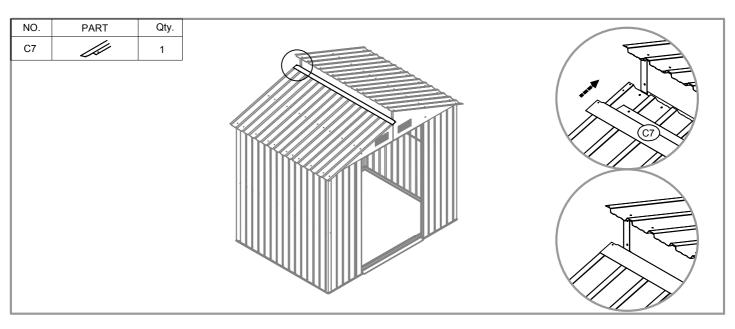


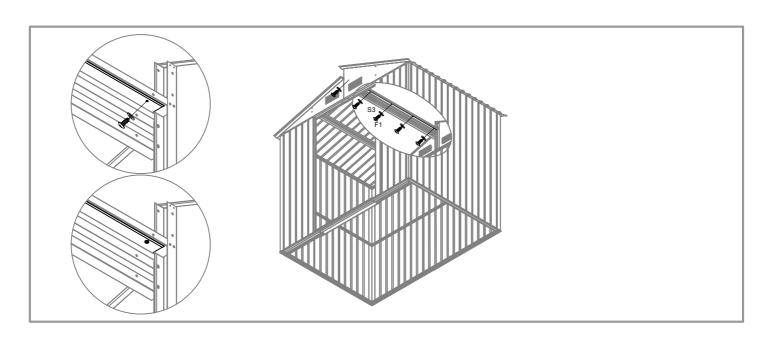


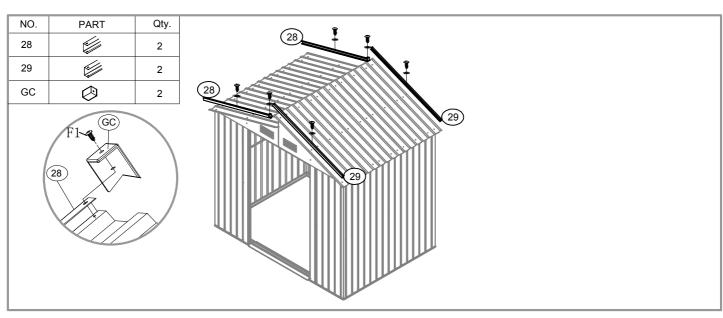


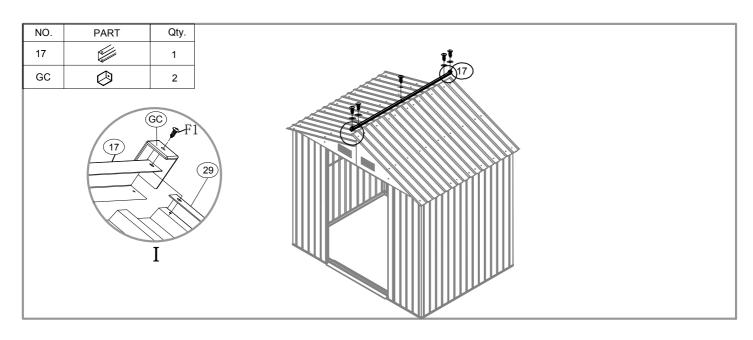


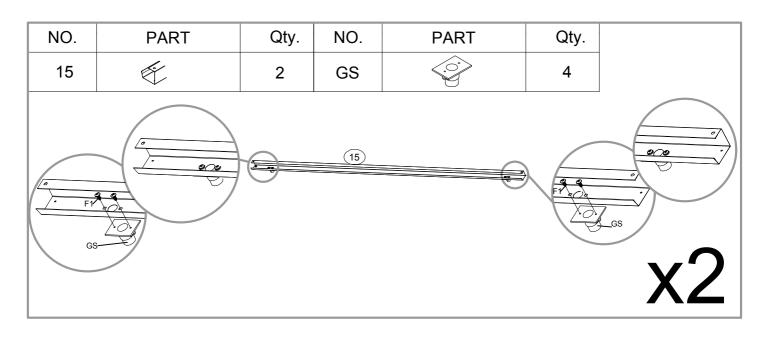


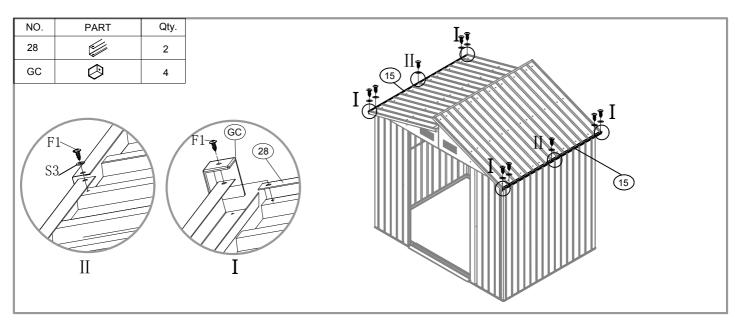


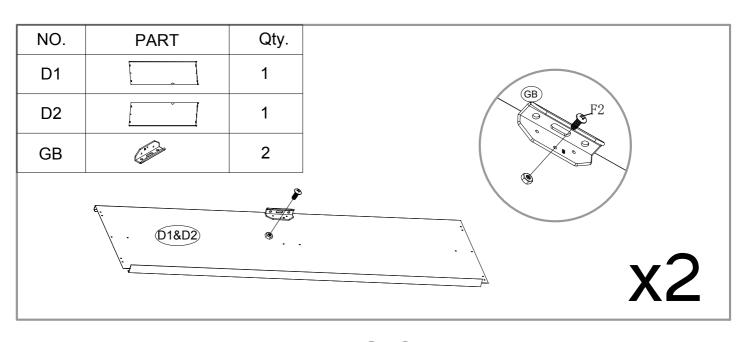


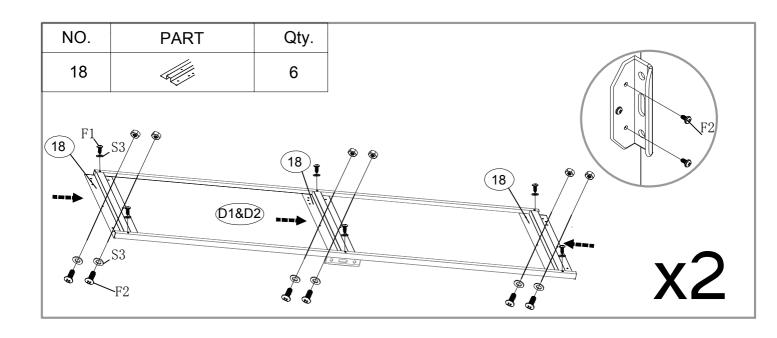


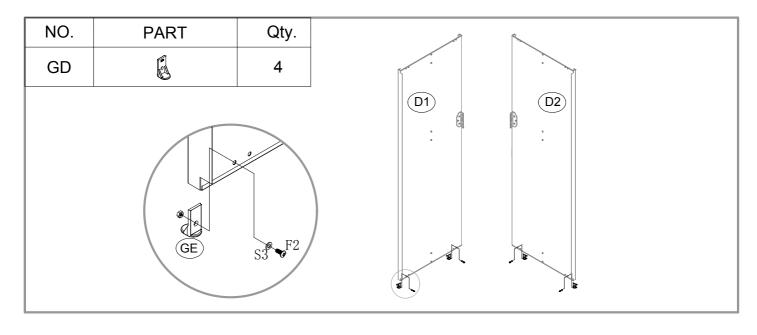


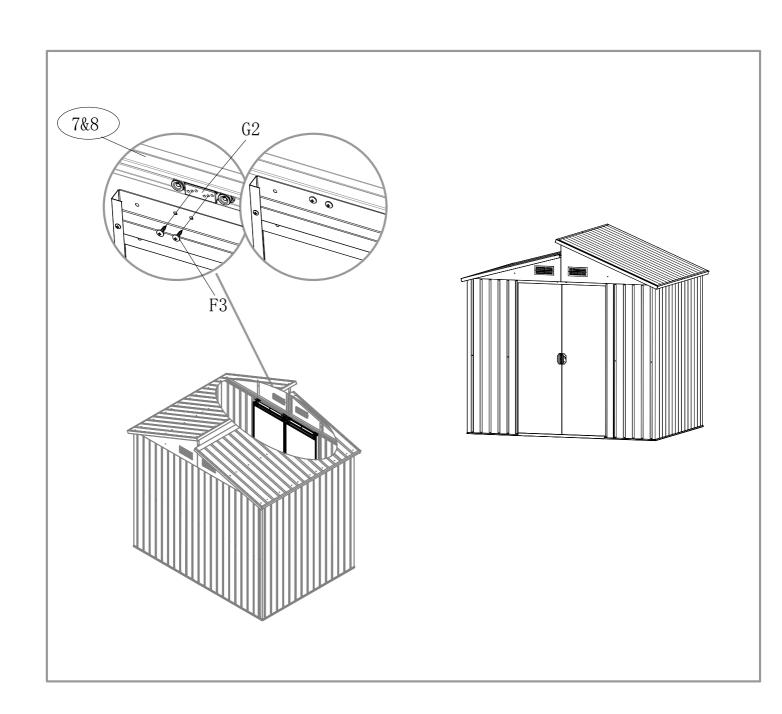












DANCOVER®

Contact information

Head office:

Dancover A/S Nordre Strandvej 119 G 3150 Hellebæk Denmark For more information please visit: www.dancovershop.com

National contact

Denmark: 70 26 76 20 denmark@dancover.com

UK: 020 8099 7570 uk@dancover.com

Germany: 041 0266 7040 germany@dancover.com

France: 0975 181 800 france@dancover.com

Sweden: 040 233 262 sverige@dancover.com

Finland: 0 931 581 720 suomi@dancover.com

Poland: 22 300 8602 polska@dancover.com

Luxembourg: +49 041 0266 7040

luxembourg@dancover.com

Portugal: 308 800 899 portugal@dancover.com

Spain: 911 436 828

espana@dancover.com

Italy: 02 479 21 198 italia@dancover.com

Switzerland: 0840 000125 schweiz@dancover.com

Austria: 0662 626935 austria@dancover.com

Norway: 231 00 690 norge@dancover.com

Nederland: 0 858 880 524 nederland@dancover.com

Ireland: 0 151 33 003 ireland@dancover.com

Belgium: 0 28 08 08 09 belgique@dancover.com