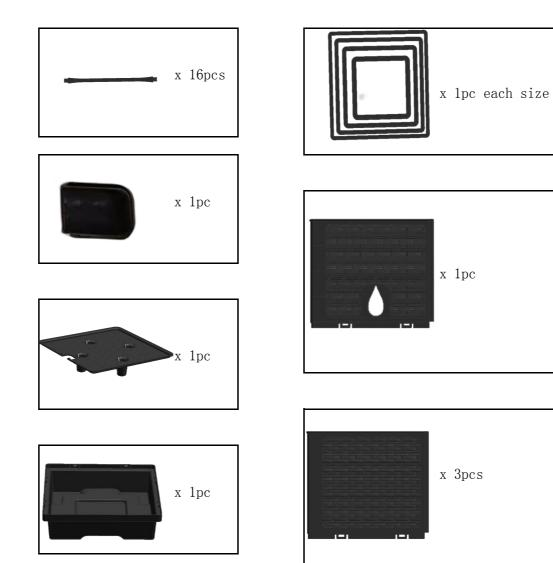


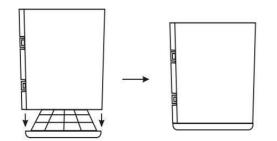
Manual for Plant Tower 0,25x0,25x1,29m

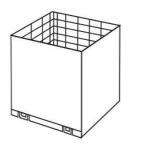




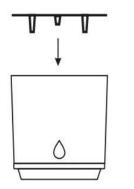
1. Connect side panel

2.4 panels connected



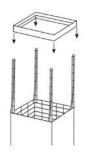


4. Put waterproof pad



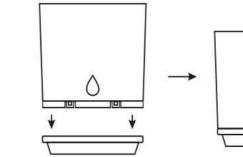
- 5. Install a watering hole for the pot
 - :::@::: :::©:::
- 0

7. Place the largest square bracket on four vertical supports

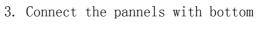


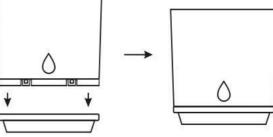
8. Repeat the procedure through successive levels.





- 6. Attach 4-vertical supports to the pot





DANCOVER[®]

Contact information Austria Belgium Croatia Denmark Estonia Finland France Latvia Nederland Germany Ireland Italy Lithuania Norway Sweden Switzerland UK Poland Portugal Spain

For more information please visit: www.dancovershop.com