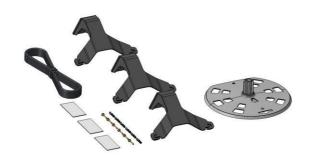


CUCUMBER BUDDY Manual



Package contents:

3x wall mounts

1x cord

1x base

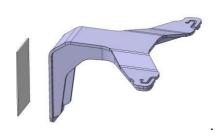
3x adhesive tapes

6x screws

6x dowels

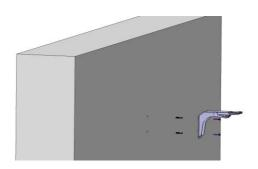
Option 1:

Fix the double faces adhesive tapes with the wall mounts on a wall or window. Mind a gap about 1 m between.



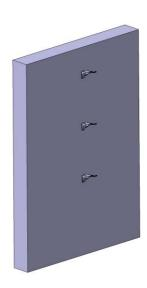
Option 2, step 1:

Fix one wall mount with 2 dowels and 2 screws.



Option 2, step 2:

Repeat step 1 for the other 2 wall mounts. Mind a gap about 1m between.



Final step:

Lead the cord through the wall mounts and fix the base on the bottom.

