DANCOVER®

Manual for Groundbar

5m series

5 METER PARTY TENT GOUNDBAR SYSTEM

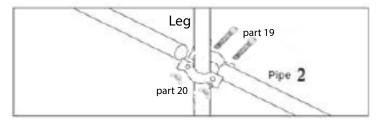
1. Part list

Part no.	Description	5x8m	5x10m	5x12m
2	1940mm long pipe	12	14	16
5	200mm long connector	4	4	4
3	1000mm long pipe	2	2	2
17	Connector	6	8	10
18	Corner connector	8	8	8
19	Screw	22	26	30
20	Nut	22	26	30
21	Screw use with part 5	8	8	8

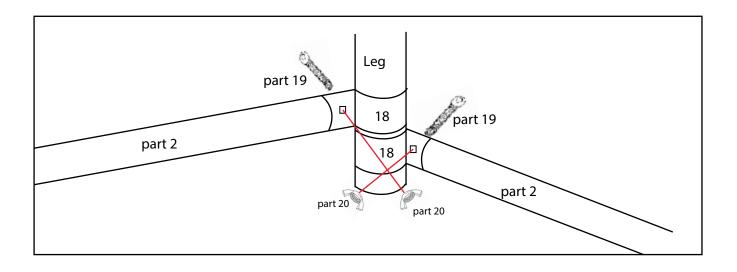
21-04-2015-SH

2. Connector

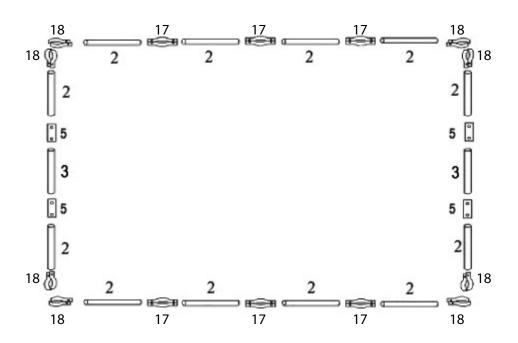
Four way connector with screws:



Three way connector with screw;



3. Lay all pipes and connectors on the ground as the following picture shows, and connect them as pictures show, Tighten the screws afterwards.



DANCOVER®

Contact information

Head office:

Dancover A/S Nordre Strandvej 119 G 3150 Hellebæk Denmark For more information please visit: www.dancovershop.com

National contact

Denmark: 70 26 76 20

denmark@dancover.com

UK: 020 8099 7570 uk@dancover.com

Germany: 041 0266 7040 germany@dancover.com

France: 0975 181 800 france@dancover.com

Sweden: 040 233 262 sverige@dancover.com

Finland: 0 931 581 720 suomi@dancover.com

Poland: 22 300 8602 polska@dancover.com

Luxembourg: +49 041 0266 7040

luxembourg@dancover.com

Portugal: 308 800 899 portugal@dancover.com

Spain: 911 436 828

espana@dancover.com

Italy: 02 479 21 198 italia@dancover.com

Switzerland: 0840 000125 schweiz@dancover.com

Austria: 0662 626935 austria@dancover.com

Norway: 231 00 690 norge@dancover.com

Nederland: 0 858 880 524 nederland@dancover.com

Ireland: 0 151 33 003 ireland@dancover.com

Belgium: 0 28 08 08 09 belgique@dancover.com