
## DANCOVER®



Manual for FleXtents Ground bar

### **ASSEMBLY INSTRUCTIONS**

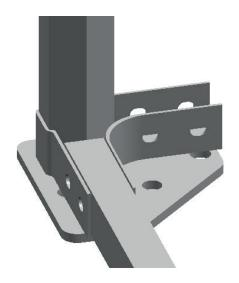
1. Assemble the tubes; see the picture below:



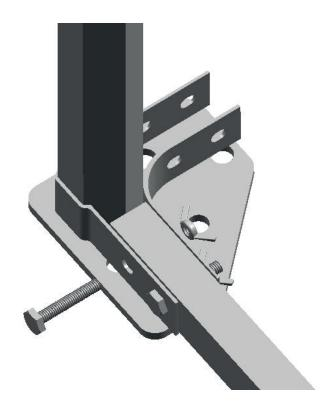
2. Press the spring buckle and then put this tube into the other tube until the spring buckle is locked; see the picture below:



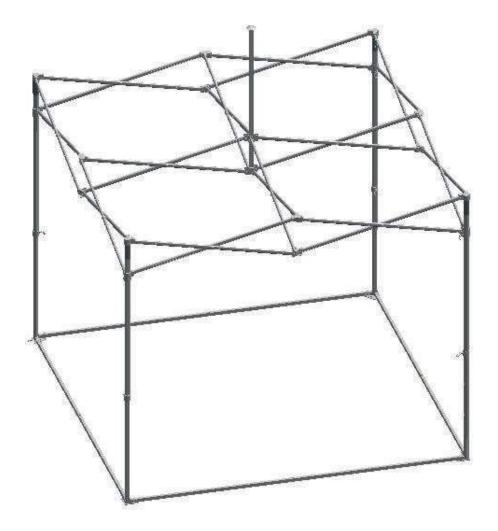
3. After assembling the bar, please connect it to the inner leg; see the picture below:



4. Put the screws into the holes and tighten them; see the picture below:



5. Use the same method to assemble the rest of the ground bar:



# DANCOVER®

### Contact information

Head office:

Dancover A/S Nordre Strandvej 119 G 3150 Hellebæk Denmark For more information please visit: www.dancovershop.com

### National contact

Denmark: 70 26 76 20

denmark@dancover.com

UK: 020 8099 7570 uk@dancover.com

Germany: 041 0266 7040 germany@dancover.com

France: 0975 181 800 france@dancover.com

Sweden: 040 233 262 sverige@dancover.com

Finland: 0 931 581 720 suomi@dancover.com

Poland: 22 300 8602 polska@dancover.com

Luxembourg: +49 041 0266 7040

luxembourg@dancover.com

Portugal: 308 800 899 portugal@dancover.com

Spain: 911 436 828

espana@dancover.com

Italy: 02 479 21 198 italia@dancover.com

Switzerland: 0840 000125 schweiz@dancover.com

Austria: 0662 626935 austria@dancover.com

Norway: 231 00 690 norge@dancover.com

Nederland: 0 858 880 524 nederland@dancover.com

Ireland: 0 151 33 003 ireland@dancover.com

Belgium: 0 28 08 08 09 belgique@dancover.com